# PT DHARMA SATYA NUSANTARA TBK (DSNG)

DSNG) TTER Number 13 | Januari 2016

DSN Group's CPO production in 2015 reached 407 thousand tons, for an increase 4.2% compared to production in 2014. Total FFB production also rose to new high of 1.49 million tons for the full year, or 8.2% higher compared to the 2014.

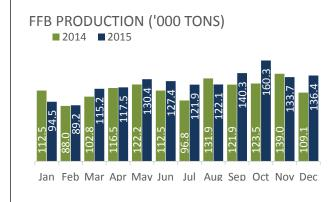
Total FFB Processed increased by 5.5% to 1.73 million tons , while the CPO Oil Extraction Rate declined slightly to 23.60% from 23.90% in 2014. FFA levels showed a marked improvement in the 12

months of 2015, from an aggregate 2.93% in 2014 to 2.57% in the current year.

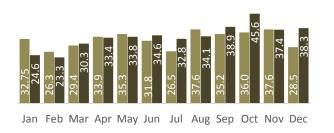
The company's CPO sales volume increased to 409.8 thousand tons in the year, or 3.9% higher than the same period last year.

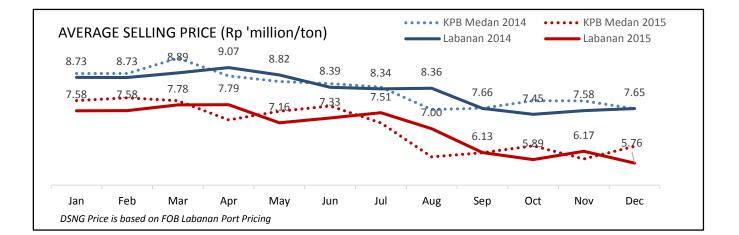
Our realized ASP for CPO from January to December 2015 was Rp. 6.86 million per ton, a decline of 17.1 % from Rp.8.27 million per ton in 2014.

	FY-2015	FY-2014	ΥοΥ%	Q1-2015	Q2-2015	Q3-2015	Q4-2015	QoQ%
Plantation Performance				<b>4</b>	<b>~</b>	<b>4</b> 0 - 0 - 0	<b>4</b> ,	
FFB Production (ton)	1,489,022	1,376,498	8.2	298,953	375,347	384,272	430,450	12.0
- FFB Nucleus (ton)	1,351,424	1,257,635	7.5	273,556	342,248	348,997	386,623	10.8
- FFB Plasma (ton)	137,598	118,864	15.8	25,397	33,099	35,276	43,827	24.2
Mill Performance								
FFB Processed (ton)	1,725,560	1,635,341	5.5	351,237	437,384	437,315	499,623	14.2
CPO Production(ton)	407,155	390,857	4.2	78,258	101,816	105,811	121,269	14.6
PK Production (ton)	60,598	53,324	13.6	10,923	14,925	15,620	19,130	22.5
PKO Production (ton)	20,489	18,197	12.6	3,455	4,582	5,580	6,871	23.1
CPO OER (%)	23.60	23.90	(1.3)	22.28	23.28	24.20	24.27	0.3
FFA (%)	2.57	2.93	(12.0)	2.80	2.46	2.65	2.45	(7.5)
Sales Performance*								
CPO (ton)	409,815	394,344	3.9	82,550	102,350	98,850	126,065	27.5
PK (ton)	9,523	10,127	(6.0)	2,364	2,161	1,735	3,264	88.1
PKO (ton)	19,501	19,704	(1.0)	3,000	6,000	3,500	7000	100
* Unaudited								



## CPO PRODUCTION ('000 TONS) ■ 2014 ■ 2015





## PT DHARMA SATYA NUSANTARA TBK (DSNG) **INVESTOR NEWSLETTER**



#### **PLANTED AREA**

years.

Planted **Planted Hectarage** Average (as of December 2015) **Total Planted** Age (yr) As of December 2015, the company's Matured (ha) Immatured (ha) (ha) (ha) total planted area, including nucleus 51,783 69,291 Nucleus 7.5 17,508 and plasma, reached 90,083 hectares, with average age of 6.6 Plasma 3.3 6.261 14,532 20.792 58,044 32,039 90,083 Total 6.6

### WOOD PRODUCTS BUSINESS

The ASP for the Company's wood products in this year continued to improve with panel and engineered doors .higher by 7.1% and 1.1% respectively. Engineered flooring prices were up by 11.4%. At the same time, the volume outlook has declined. Wood panel sales volume dropped by 11.0% to 180 thousand m3, and sales of Engineered flooring also declined by 4.2 % in the period. The volume of Engineered doors, however, increased by 20.4% compared to 2014.

	FY-2015	FY-2014	% YoY	Q1-2015	Q2-2015	Q3-2015	Q4-2015	QoQ%		
Sales Volume *										
Panel (m3)	179,567	201,696	(11.0)	48,235	58,164	38,905	34,263	(11.9)		
Engineered doors (Pcs)	61,948	51,469	20.4	14,576	12,293	16,754	18,325	9.4		
Engineered flooring (M2)	1,098,252	1,145,956	(4.2)	256,965	260,115	298,925	282,247	(5.6)		
Average Selling Price (ASP)*										
Panel (Rp million /m3)	) 4.68	4.37	7.1	4.60	4.54	4.78	4.95	3.6		
Engineered doors (Rp 'million /pcs)	1.25	1.24	1.1	1.49	1.43	1.11	1.06	(3.9)		
Engineered flooring (Rp 'million /m2)	0.41	0.37	11.4	0.39	0.42	0.44	0,39	(11.4)		
* Unaudited										

DISCLAIMER: The views expressed here contain information derived from publicly available sources that have not been independently verified. No representation or warranty is made as to the accuracy, completeness or reliability of the information. Any forward looking information in this presentation has been prepared on the basis of a number of assumptions which may prove to be incorrect. This presentation should not be relied upon as a recommendation or forecast by PT. Dharma Satya Nusantara Tbk. Nothing in this release should be construed as either an offer to buy or sell or a solicitation of an offer to buy or sell shares in any jurisdiction.

DSNG Investor Newsletter —For further information, contact Investor Relations (investor.relations@dsngroup.co.id) PT Dharma Satya Nusantara Tbk. Jl. Rawa Gelam V Kav OR/3B Kawasan Industri Pulogadung, Jakarta 13930 Indonesia